

IOTC Management Procedures Dialogue Workshop

Objectives for management as provided in guidelines in IOTC Resolution 13/10, a view for the future

Patrick Daniel European Commission DG MARE





Management objectives shared at international levels

Towards the MSY approach

Maintain or restore populations of harvested species at levels which can produce the maximum sustainable yield.

Management objective expressed, i.a.

 already in the 1958 Geneva Convention on Fishing and Conservation of Living Resources of the High Seas

cf. Art. 2: the expression "conservation of the living resources of the high seas" means the aggregate of the measures rendering possible the optimum sustainable yield from those resources

- under article 61 the United Nation Convention of the Law of the Sea (UNCLOS, 1982)
- in the Johannesburg Declaration of the World Summit on Sustainable Development (WSSD, 2002)





Management objectives shared at international levels

Towards the Precautionary approach

Protect aquatic resources and preserve the aquatic environment and maintain harvested fish stock within safe biological limits.

Management objective expressed, i.a.

- in the United Nations Conference in Environment and Development (UNCED, 1992)
- in the United Nations Straddling Fish Stocks Agreement (UNSFA, 1995)
- *in the FAO Code of Conduct for Responsible Fisheries (1995)*





A need for specific descriptors and indicators

MSY and Precautionary approaches

- Indicators to monitor the "fishing pressure"
 - Fishing capacity:
 - expressed as *i.a.* a number of fishing vessels, kW, GT,...
 - Fishing effort:
 - noted E or f and expressed as *i.a.* a number of kW.days, GT.days,...
 - Fishing mortality rate Noted F
 - Catches



A need for specific descriptors and indicators

MSY and Precautionary approaches

- Indicators to monitor the Biomass
 - total Biomass: noted B
 - Spawning Stock Biomass: noted SSB or B_f
- Indicators to monitor the Recruitment
- Synoptic indicators
 - Catches Per Unit of Effort





Fixing specific metrics related to the management objectives and strategies

Biological Reference Points considered as <u>targets</u>:

Target Reference Points - TRPs

- Values of the selected indicators translating management objectives to be achieved
- IOTC Resolution 13/10 fixes two specific TRPs,
 B_{MSY} and F_{MSY}

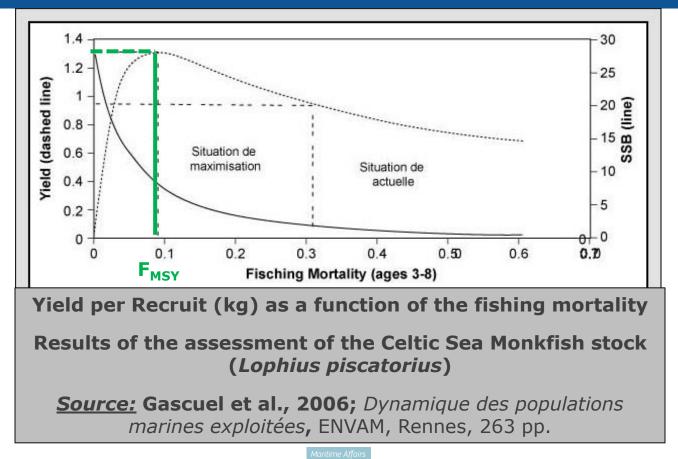


 B_{MSY} and F_{MSY} , as **TRPs**, correspond to **optimal situations** where the biomass level and the exploitation pattern contribute, on the long term, either

- to the **maximum sustainable yield** or
- to the maximum yield per recruit,

depending also on the type of mathematical models used for the assessment.







Fixing specific metrics related to the management objectives and strategies

Biological Reference Points considered as absolute <u>thresholds</u>:

Limit Reference Points - LRPs

- matching with specific values of the selected indicators which shouldn't be exceeded
- IOTC Resolution 13/10 establishes two LRPs with associated interim values

B_{LIM} and **F**_{LIM}



B_{LIM} and **F**_{LIM} values match situations where, **if exceeded**, the **stock renewal will be dramatically affected**, will become erratic or completely unknown.

LRPs values are **often derived from relationships** observed between the **Biomass** and the **Recruitment** levels, e.g.

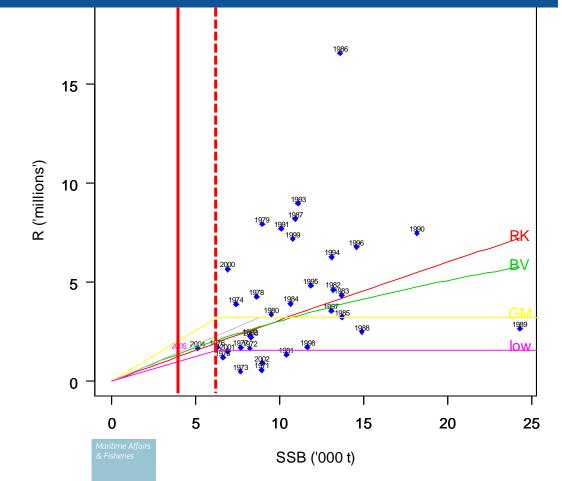
- the smallest spawning biomass observed in the series of annual values of the spawning biomass.
- a very high value of F, showing a great probability of collapse of the fishery
 - very low level of SSB and
 - recruitment dramatically jeopardized





Celtic Sea Cod Stock-Recruitement relationship simulations

from Alain Biseau, Ifremer





- TRPs and LRPs, associated to interim values, have been adopted for several IOTC stocks through the IOTC Resolution 13/10
 - B_{MSY} and refers to the biomass level for the stock that would produce the Maximum Sustainable Yield;
 - F_{MSY} refers to the level of fishing mortality that produces the Maximum Sustainable Y<u>ield.</u>

Stock	Traget Reference	Interim Limit Reference
	Points	Point
Albacore -	B _{MSY}	$B_{LIM} = 0,40.B_{MSY}$
	F _{MSY}	F _{LIM} = 1,40.F _{MSY}
Bigeye tuna -	B _{MSY}	$B_{LIM} = 0,50.B_{MSY}$
	F _{MSY}	F _{LIM} = 1,30.F _{MSY}
Skipjack tuna 🛛 -	B _{MSY}	B _{LIM} = 0,40.B _{MSY}
	F _{MSY}	F _{LIM} = 1,50.F _{MSY}
Yellowfin tuna -	B _{MSY}	$B_{LIM} = 0,40.B_{MSY}$
	F _{MSY}	F _{LIM} = 1,40.F _{MSY}
Swordfish –	B _{MSY}	$B_{LIM} = 0,40.B_{MSY}$
	F _{MSY}	$F_{LIM} = 1,40.F_{MSY}$
	Maritime Affairs	

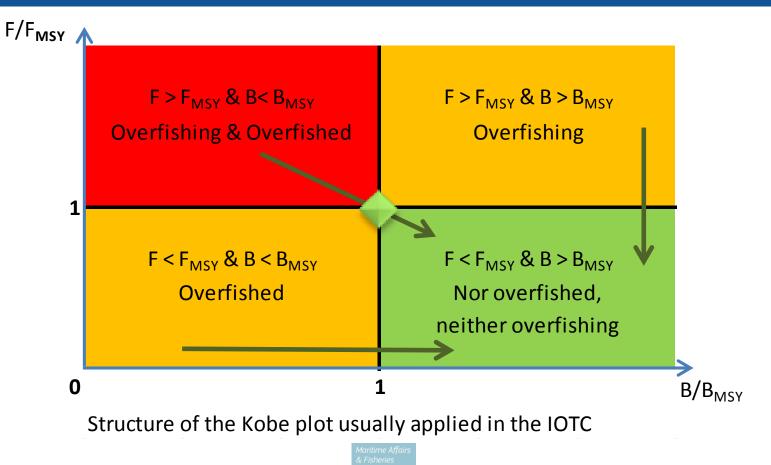
& Fisheries



IOTC Resolution 13/10 also specifies that

- for stocks which assessed status will match with the lower right (green) quadrant of the Kobe Plot, aim at maintaining the stocks in a high probability within this quadrant;
- for stocks which assessed status will match with the upper right (orange) quadrant of the Kobe Plot, aim at ending overfishing with a high probability in as short a period as possible;
- for stocks which assessed status will match with the lower left (yellow) quadrant of the Kobe plot, aim at rebuilding these stocks in as short a period as possible;
- for stocks which assessed status will match with the upper left quadrant (red), aim at ending overfishing with a high probability and at rebuilding the biomass of these stocks in as short a period as possible.







Implementing management objectives: a question of timeline

A first question:

"In as a short a period as possible"or how to consider the time schedule fixed to achieve management objectives ?

- 2015 was mentioned in the WSSD in 2002 as the deadline related to objectives deriving from the MSY approach
- 2020 seems to be now taken as the new deadline to restore fish stocks at levels allowing MSY, e.g.
 - the new EU Common Fisheries Policy (CFP), which fixes the deadline in 2015 where possible and 2020 at the latest.
- Other deadlines or time lines may also be specified, e.g.
 - stock at MSY levels in the place of the following 10 or 20 years,...





Implementing management objectives: a question of acceptable risks

A second question:

"In a high probability" or how to consider Level of Risks associated either to TRPs or LRPs ?

If consider as **TRPs**, it may be considered that the **probability** of being **at around the B_{MSY} and F_{MSY}** by **the term agreed** trough the management framework might be <u>fixed at around 50 %</u>, i.e.

- $p(B_{at and after the fixed term} \ge B_{LIM}) \# 50 \%$
- $p(F_{at and after the fixed term} \leq F_{LIM}) \# 50 \%$



Implementing management objectives: a question of acceptable risks

A second question:

"In a high probability" or how to consider Level of Risks associated either to TRPs or LRPs ?

As matter of principle, due to the nature of the **absolute thresholds**, it may be considered that

the **risk of exceeding Limit Reference Points** should be <u>absolutely avoided</u>, i.e.

 Probability of B < B_{LIM} and of F > F_{LIM} to be maintained at a low or very low level



Implementing management objectives: a question of acceptable risks

Typology of level of risks and associated probabilities of exceeding LRPs to be possibly used as guidance of the decision making process

derived from the draft table defining risk tolerance designation made available in documentation of Fisheries and Oceans - Canada

Probability of exceeding LRPs	Level of Risk	Associated probabilities
p(B < B _{LIM}) p(F > F _{LIM})	Very Low	p < 5 %
	Low	5 % ≤ p < 25 %
	Moderate	25 % ≤ p < 50 %
	Neutral	p = 50 %
	Moderately High	50 % < p ≤ 75 %
	High	75 % < p ≤ 95 %
	Very High	p > 95 %

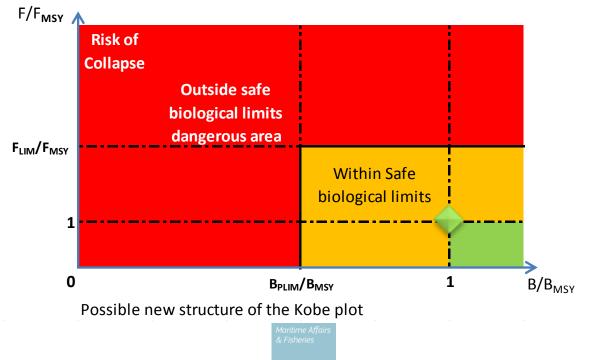




Advice and recommendations based on TRPs or LRPs: a question of presentation

Taking into account TRPs and LRPs might also imply

 modifications on how to introduce scientific advice on stock status, e.g. through Kobe plots





Advice and recommendations based on TRPs or LRPs: a question of presentation

Taking into account TRPs and LRPs might also imply

- modifications on how to introduce management recommandations,
 - e.g. through Kobe matrices, by possibly taking into account the following probabilities
 - $p(B \ge B_{MSY} \& F \le F_{MSY})$, and
 - p(B < B_{LIM} & F > F_{LIM})



One remaining question: TRPs or LRPs, how to Consider B_{MSY} and F_{MSY} ?

UNFSA provides some guidance on how to consider both B_{MSY} and F_{MSY} :

The fishing mortality rate which generates Maximum Sustainable yield (F_{MSY}) should be regarded as:

a minimum standard for a Limit Reference Point.

- For stocks which are not overfished, fishery management strategies shall ensure that
 - Fishing mortality does not exceed that which corresponds to <u>Maximum</u> <u>Sustainable Yield</u>,
 - the Biomass does not fall below a predifined threshold
- For overfished stocks, the Biomass which would produce Maximum Sustainable Yield (B_{MSY}) can serve as a rebuilding target.



One remaining question: TRPs or LRPs, How to Consider B_{MSY} and F_{MSY} ?

Status of B_{MSY} and F_{MSY} as TRPs or LRPs might also appear as not so explicit, even in the IOTC context

- Resolution 13/10 specifies that management measures shall be designed to result in a high probability of
 - ending overfishing and rebuilding fish stocks in as a short period as possible
 - maintaining stocks in the green quadrant of the Kobe plot.
- By considering that fish stocks should be
 - rebuilt at levels of Biomass over B_{MSY}
 - Haversted at levels corresponding to fishing mortality rates below F_{MSY}
- Conclusion might be that
 - B_{MSY} and F_{MSY} might be considered as LRPs
 - and not as TRPs

Maritime Affa & Fisheries



One remaining question: TRPs or LRPs, How to Consider B_{MSY} and F_{MSY} ?

Considering LRPs as absolute thresholds might also lead to define additional Biological Reference Points considered as precautionary thresholds

- matching with specific values of the selected indicators, and
- triggering specific actions when approached
 - e.g. B_{PA}, F_{PA}



One remaining question: TRPs or LRPs, How to Consider B_{MSY} and F_{MSY} ?

Precautionary thresholds are adopted **to establish a buffer** aiming at **preventing any situation** where the selected indicator would **exceed the Limit Reference Points**.

Values adopted for B_{PA} and F_{PA} consequently **derives from** B_{LIM} **and** F_{LIM} estimates and **take account of uncertainties** associated to the mathematical models and to the assumptions supporting the use of these models.





One remaining question: TRPs or LRPs, How to Consider B_{MSY} and F_{MSY} ?

IOTC Resolution 13/10 finally specifies that

- the **IOTC Scientific Committee** shall **assess**, as soon as possible and more particularly **through the Management Strategy Evaluation** process (MSE) process, the robustness and the performance of
- the interim reference points [...] and
- other reference points
- based on the **guidelines of International agreements** taking into account:
- the nature of these reference points target or limits,
- the best scientific knowledge on population dynamics and on life-history parameters,
- the fisheries exploiting them, and
- the various sources uncertainty.



Possible future questions for future meetings of the Dialogue Working Group ?

Before designing possible new and more efficient management frameworks, strategies or measures, several questions might have to be further discussed, particularly:

- Which Biological Reference Points should be taken as TRPs to express in metrics specific management objectives to be achieved ?
- Which supporting information should be used to fixed the LRPs ?
- How to fix precautionary buffers which should reflect uncertainties attached to the assessment of LRPs ?
- Would have 2020 to be considered as the generic and explicit deadline, suffering or not possible exceptions, to achieve agreed mangement objectives ?
- What would be the acceptable level of risks of exceeding either precautionary and "absolute" LRPs ?
- Which probability ceiling should be <u>associated</u> to the accepted level of risk ?