



IOTC-2017-SC20-NR32

Bangladesh National Report to the Scientific Committee of

the Indian Ocean Tuna Commission, 2017

Compiled by

MI Golder, Director (Marine) Suman Barua, Assistant Director Mosammat Rashida Akter, Assistant Director Bikramjit Roy, Scientific Officer

Marine Fisheries Office & Marine Fisheries Survey Management Unit Agrabad, Chittagong Under Department of Fisheries (DoF) Bangladesh





INFORMATION ON FISHERIES, RESEARCH AND STATISTICS

In accordance with IOTC Resolution 15/02, final	YES
scientific data for the previous year was provided	
to the IOTC Secretariat by 30 June of the current	
year, for all fleets other than long line [e.g. for a	
National Report submitted to the IOTC Secretariat	
in 2017, final data for the 2016 calendar year must	
be provided to the Secretariat by 30 June 2017)	
In accordance with IOTC Resolution 15/02,	NO
provisional long line data for the previous year	
was provided to the IOTC Secretariat by 30 June	$D \leftarrow C = 1 + 2 = 0.7/11/2017$
of the current year [e.g. for a National Report	Date of submission: 07/11/2017
submitted to the IOTC Secretariat in 2017,	
preliminary data for the 2016 calendar year was	
provided to the IOTC Secretariat by 30 June	
2017).	
REMINDER: Final long line data for the	
previous year is due to the IOTC Secretariat by 30	
Dec of the current year [e.g. for a National Report	
submitted to the IOTC Secretariat in 2017, final	
data for the 2016 calendar year must be provided	
to the Secretariat by 30 December 2017).	
If no, please indicate the reason(s) and intended	d actions: There is no long-liner in our fishing
fleet.	2 0
Recently, Bangladesh has taken initiative to in	troduce Long Liner and notification has been

Recently, Bangladesh has taken initiative to introduce Long Liner and notification has been issued inviting proposal from Bangladeshi entrepreneurs in collaboration with foreign counterpart having related aptitude.





Executive Summary

Bangladesh is blessed with her vast coastal and marine resources. Coastal area of the country is known as one of highly productive aquatic areas of the world. One of its unique features is the influence of mangrove forests, which supports abundance of high number of fishes and commercially important aquatic flora and fauna. Substantial biological and ecological values of the Bay of Bengal have been pointed out by many researchers. Coastal and marine fisheries have been playing a considerable role in socio-economic development of the country along with the regional ecological balance. Ample number of commercially important fishes are exporting to different countries and also consuming by local people as a nutritional balance. Tuna and tuna like other highly migratory species have become in a high priority list to the government for last couple of years especially after having the newly established sea boundary with neighbouring countries which offers Bangladeshi fishers to the Area Beyond National Jurisdiction (ABNJ) of high seas. Although tuna and tuna like fishes are could be highly potential, Bangladesh is still lagged behind in exploring tuna fisheries. Proper attention and guidance are required exploring and building up a new era of deep sea fishing industry. Basically, there is no specific tuna fishery in Bangladesh. Tunas are by catch of industrial trawlers (about 2% of catch) and by artisanal gill netters (about 0.05%). Coastal and marine fisheries of Bangladesh are briefly reviewed in this report to provide a salient feature of available information for sustainable management and development of marine resources.





CONTENTS

Sl. No.	Торіс	Page No.
	Executive Summary	3
1	BACKGROUND/GENERAL FISHERY INFORMATION	4
2	FLEET STRUCTURE	5
3	CATCH AND EFFORT (BY SPECIES AND GEAR)	8
4	RECREATIONAL FISHERY	22
5	ECOSYSTEM AND BY CATCH ISSUES	22
5.1	Sharks	22
5.2	Seabirds	23
5.3	Marine Turtles	23
5.4	Other ecologically related species	24
6	NATIONAL DATA COLLECTION AND PROCESSING SYSTEMS	24
6.1	Log sheet data collection and verification	24
6.2	Vessel Monitoring System	24
6.3	Observer programme	24
6.4	Port sampling programme	25
6.5	Unloading/Transhipment	25
7	NATIONAL RESEARCH PROGRAMS	25
8	IMPLEMENTATION OF SCIENTIFIC COMMITTEE RECOMMENDATIONS AND	25
	RESOLUTIONS OF THE IOTC RELEVANT TO THE SC	
9	LITERATURE CITED	27

1. BACKGROUND/GENERAL FISHERY INFORMATION

As a littoral state of the Bay of Bengal, Bangladesh is endowed with a vast coastal and marine resource. This vast marine fisheries resource comprises with identified 475 species of fishes, 36 of shrimps, 5 lobsters, 12 crabs and 33 sea cucumbers and a lot of aquatic flora and fauna. Marine fisheries sector is divided into industrial and artisanal fisheries. Artisanal sector plays a vital role in marine fisheries production of Bangladesh. This sector contributes 87% of total production targeting Hilsa, Bombay duck, Ribbon fish, Croakers, catfish, sardines, thread fin breams etc as major groups. Industrial sector contributes 13% of marine production including demersal, pelagic fin fish and shrimp catches (DoF, 2015). Gradual Dwindling of some important species like grunters, threadfins, snapper, large croakers and cat fish is a sign of overfishing. Conservation of marine fisheries resources is a priority concern for government of Bangladesh and government has taken a number of measures such as conversion of bottom trawlers into mid water trawlers, moratorium on not to increase fishing trawlers and implementation of seasonal fishing bans.

The historic settlement of Maritime dispute with Myanmar and India through the verdicts of International Tribunal for the Law of Sea (ITLOS) established the sovereign rights of Bangladesh to explore, exploit and manage living and non-living resources of the Bay of Bengal in an area of 1,18,813 sq. km (DoF, 2015). A





number of surveys conducted during 1958 to 1984 and revealed the potentialities of bottom dweller fish, pelagic fish and shrimp stocks. Recognising the importance of stock assessment in the Bay of Bengal a multipurpose survey and research vessel *R.V. Meen Sandhani* has been added into country's fishing fleet in 2016.

2. FLEET STRUCTURE

In Bangladesh, as elsewhere, traditional fisheries exist side by side with commercial fisheries. A number of 201 industrial trawlers were active in fishing out of 247 industrial fishing trawlers in the year of 2016-17. At the same time 67,669 mechanized and non-mechanized boats were engaged in traditional fishing in the Bay of Bengal. These traditional mechanized and non-mechanized fishing boats are involved in use of relatively simpler gears such as gillnets, set bag nets, trammel nets by the array of boats. Non-mechanized boats are engaged in daily fishing by nature in a very low depth close to coastline involving 3 -5 fishermen. Mechanized boats typically fish for 5 to 7 days within 40 m depth of contour carrying ice cubes in their boats. Number of fishermen varies from 10 to 25 based on size and gear used.

Based on preservation capacities, industrial trawlers are of two kinds including freezer trawlers those have freezers inside and wooden body trawlers those have chilling facilities with ice cubes. Freezer trawlers are divided into shrimp and fish trawlers. Fish trawlers are also of two types like demersal and mid-water trawlers. The industrial fishing fleet has a capacity of gross tonnage ranged between 56 to 148MT for wooden body and 251 to 668MT for steel hulled freezer trawlers. Wooden body trawlers are mostly 18.5 to 26.50 meters in length and steel hulled are about 34 to 54 meters in average. Engine power also varies from 420-600 BHP for wooden body and 716-1850 BHP for steel hulled. Though industrial trawlers are mainly engaged in harvesting demersal fish and shrimp, in recent years mid-water trawlers are added to the fishing fleet for catching pelagic fishes. They are often called white fish trawlers use mostly high opening bottom trawls from the stern side with 60 mm mesh size at the cod-end.

Almost each trawler is equipped with modern navigations, communication and fish finding equipment. Trawl fishing has been restricted to operate beyond 40 meters depth contour by the ordinance. Smaller wooden trawlers usually sail for 14 days and steel hulled vessels for 30 days in one trip. They usually complete 5-6 hauls in a day taking 3-3.5 hours per haul (Barua et al., 2014). But the number of hauling and fishing days substantially depends on weather, sea worthiness and functioning of trawler itself. Particularly, shrimp trawler engaged in fishing in the EEZ of Bangladesh beyond 40 meter depth contour.

Shrimp trawlers are usually with 150-250 gross tonnage capacity, main engine power 500-900 BHP and usually sail for 30 days in a trip.





Table-1(a): Number of vessels operating in the IOTC area of competence, by gear type and size

Type of fishing	2009-10	2010-11	2011-12	2012-13	2013-14	2014-	2015-16	2016-17
						15		
1.Industrial					•	•		
a) Shrimp	37	35	33	32	30	32	30	32
Trawler								
b) Fish Trawler	117	123	132	152	169	175	174	169
Total	154	158	165	184	199	207	204	201
2.Artisanal (Craft)								
a) Mechanized boat (MB)	21726	21726	21726	21726	30164	33859	32859	32859
b) Non- Mechanized boat (NMB)	23651	23651	23651	23963	27699	33810	34810	34810
Total	45377	45377	45377	45689	57863	67669	67669	67669
3. Artisanal (Gear)								
a) Gill net	108040	108040	131326	131326	114353	115028	119958	118353
b) Set Bag net (SBN)	51522	51522	52824	52824	40824	40824	40824	42429
c) Long line	25538	25538	25538	25538	12538	11863	11863	11863
d) Trammel net	7122	7122	7122	7122	422	422	422	422
e) Other gear	31636	31636	25644	25640	15640	15640	15640	15640
Total	223858	223858	242454	242450	183666	183777	188707	188707





Table 1(b): National fleet structure based on 2016-17 report

Indu	strial F	ishing ves	sel over 24	m		Artisan	al Fishing	vessel below 24	m
Trawler type	Num ber	Gear used	Species caught	Tuna and Tuna like fish caught	Vessel type	Numbe r	Gear used	Species caught	Tuna and Tuna like fish caught
Shrimp trawler (steel hull of 30-43 LOA, 450-750 BHP)	37	shrimp trawl	Shrimp and fish as by catch	no	Non mecha nized	34,810	ESBN ¹ , Gillnet, Stake net	Mixed species mainly shrimp, young stages of different fishes, Hilsa	no
Fish trawler (Steel and Wooden hull 24-54 m LOA, 520-1450 BHP)	98	fish trawl	Mixed species mainly sardines, croakers, catfish, redfish, ribbon fish etc	about 2-3 % of tuna and tuna like fishes	Mecha nized	32,859	Gill net , MSBN ² Bottom hook and line for Jew fish	Hilsa, different species of shrimp jew pomfret, anchovies , ribbon etc	Some tuna & tuna like fish is also caught in Hilsa gillnet
Mid water trawler (steel hull, 36- 45 LOA, 1050- 1850	112	Mid water trawl	Mixed species mainly sardines, croakers, catfish, redfish,	about 2-3 % of tuna and tuna like fishes					





BHP)		ribbon			
		fish etc			

¹Estuarine Set bag net ² Marine Set bag net

Table 1(c): Gear and their operation

Name	Species caught	Depth of operation
Trawl	Tiger and other peneied shrimps, Catfish, Jew fish, ribbon fish, mackerels, scads etc	40-100 m
Gill net	Hilsa , Indian salmon, mackerels , pama croaker, grunters etc	8-10m (fixed) ,up to 30m (drift nets) up to 80 m (bottom set gill net)
ESBN	Mostly pre-adult stages of fresh water and marine shrimp.jew, bombay ducks, gobies, croakers etc	5-10 m
MSBN	Peneied shrimps ,anchovies, bombay duck, clupeids, sea perch	10-30m
Bottom long line	Sciaenieds	10 -30m
Beach seine	Small peneied shrimps clupeids ,anchovies, sciaenids	8-10m

3. CATCH AND EFFORT (BY SPECIES AND GEAR)

Historically, fishermen of this country used to fish in the sea (not too far from the sea shore) with the help of paddle (oar) and sail boats. Fishing at sea was more of artisanal rather than commercial practice by traditional fishermen and carried out mainly for subsistence. Technology-based fishing which leads to a capital intensive commercial fishing was literally unknown to our fishermen until Bangladesh won the victory of independence in 1971. After the independence, use of motorized boats was initially introduced to the marine fisheries sector. With the advent of newer and sophisticated technologies in fishing fleet a sharp distinction has emerged in between traditional and commercial fishers.

Marine fisheries sector is governed by the Marine Fisheries Ordinance, 1983, Marine Fisheries Rules, 1983 followed by subsequent rules. No fishing vessel is allowed to fishing without a valid license in Bangladesh





marine waters. All industrial trawlers and mechanized fishing boats are required to have license for fishing. Trawlers are allowed to catch fish/shrimp in an area of not shallower than 40 meter depth. Mechanized fishing boats are allowed to fishing within 40 meter depth. Industrial fishing trawlers are mandatorily to take sailing permission (SP) from Marine Fisheries Office under the Department of fisheries (DoF). Submission of catch log sheets of previous trip is a prerequisite of application for sailing permission of next trip. Vessels are randomly inspected by personnel of Marine Fisheries Office of DoF before and after trips, randomly as a shore based inspection. The MCS activities of industrial fishing fleet are well monitored by the patrolling vessel of Bangladesh NAVY and Bangladesh Coast guard. Recently, personnel of Marine Fisheries Office of DoF are observing from on-board as observers in patrolling vessels of Bangladesh NAVY and working in concert with them.

As the demersal fishes are under pressure, the focus of fishing towards pelagic resources are increasingly being observed after conversion of bottom fish trawlers into mid water trawlers.

Year	Marine production (MT)	No of trawlers	Industrial (MT)	No of Boats	Artisanal (MT)
2009-10	517282	154	34182	M-2100 NM -2200	483100
2010-11	546333	158	41665	M-2100 NM -2200	504668
2011-12	578620	165	73386	M* 27761 NM* 24753	505234
2012-13	588988	184	73030	M 30164 NM 27699	515958
2013-14	595385	199	76885	M 32859 NM 34810	518500
2014-15	599846	207	84846	M 33859 NM 33810	515000
2015-16	626528	204	105348	M 32859 NM 34810	521180
2016-17	637477	201	108480	M 32859 NM 34810	528997

Table 2(a): Fish Production 2009-10 to 2016-17





*M-Mechanized, *NM-Non mechanized

Table 2(b): Industrial Fisheries species wise catch (MT)

S	Species/Group	2009-	2010-11	2011-	2012-	2013-	2014-	2015-	2016-
L		10		12	13	14	15	16	17
1	2	3	4	5	6	7	8	9	10
1	Hilsa	-	23	-	2,205	2,004	1,815	3,694	6948
2	Sardine	-	-	11,105	20,906	20,680	30,385	42,576	46104
3	Bombay duck	890	267	1,042	-	-	-	-	4320
4	Indian Salmon	-	-	-	-	-	-	-	-
5	Pomfret	334	362	487	428	505	487	292	686
6	Croaker	365	1,340	2,653	2,817	3,657	3826	2888	3033
7	Cat fish	589	977	2,254	2,122	2,259	2866	2245	2001
8	Sharks and	-	-	-	546	843	918	621	645
	Rays								
9	Others	29,508	35,911	53,633	40,922	43,138	41,816	50448	41524
10	Shrimp	2,496	2,785	2,212	3,083	3,799	2,733	2583	3219
	Total	34,182	41,665	73,386	73,030	76,885	84,846	1,05,34	1,08,48
								7	0





SL	Species	2012-13	2013-14	2014-15	2015-16	2016-17
1	Sardine	30.75	29.06	36.58	41.43	42.5
2	Croaker	3.81	4.55	4.33	2.81	2.79
3	Ribbon	6.23	6.60	6.45	4.65	4.70
4	Grunter	0.41	0.32	0.26	0.26	0.06
5	Scads	4.09	4.46	3.85	5.18	3.64
6	Mackerel	8.68	8.55	10.17	11.3	9.77
7	Sole/flat fish	0.81	1.63	1.41	1.12	0.89
8	Catfish	3.02	3.08	3.38	2.18	1.84
9	Red snapper	0.37	0.45	0.43	0.24	0.28
10	Small tuna	2.34	4.97	3.18	1.75	0.85
11	Hilsa	3.24	2.94	2.19	3.6	6.40
12	Pomfret	0.63	0.70	0.59	0.28	0.63
13	Red fish / threadfin breams	10.42	13.23	7.16	4.86	3.65
14	Eel	0.71	0.66	0.52	0.36	0.39
15	Shark/rays	0.8	1.18	1.11	0.61	0.59
16	Cuttle	1.06	2.13	1.31	0.69	0.63
17	Bombay duck	-	-	-	-	3.98
18	Shrimp	0	0.60	3.29	2.45	2.96
19	Others	22.92	13.42	13.81	18.62	13.40

Table-2(c) Historical annual catch by industrial fish trawlers, by primary species (%)





SL	Species/Group	2011-12	2012-13	2013-14	2014-15	2015-16	2016-17
	name						
1	2	3	4	5	6	7	8
1	Hilsa	2,32,037	2,50,370	203500	250000	250500	272000
2	Sardine	9,082	8,730	6910	2450	1810	2600
3	Bombay duck	61,775	71,745	103795	53950	58545	64910
4	Indian Salmon	3,030	2,445	1960	1020	895	775
5	Pomfret	39,050	29,265	22850	10950	10300	10000
6	Jew fish	35,276	27,782	34195	28000	29005	31000
7	Cat fish	17,446	6,472	7460	6610	6450	6560
8	Shark & Ray	3,865	4,471	4805	4175	4000	3850
9	Other fish	48,225	71,193	90838	114845	114675	90902
10	Shrimp	55,448	43,485	42187	43000	45000	46400
	Total	5,05,234	5,15,958	518500	515000	521180	528997

Table-2(d): Artisanal Fisheries Species-wise catch (MT)





Table-2(e): Species Composition (%) of Estuarine Set Bag Net (ESBN) Fisheries

SI.	Species/Group	Local name	2011-12	2012-	2013-	2014-	2015-	2016-
No.	name			13	14	15	16	17
1	2	3	4	5	6	7	8	9
1	Harpadon nehereus	Loittya	21.03	22.04	27.03	28.56	22.91	37.04
2	Arius sp.	Kata machh	3.65	3.12	3.22	3.53	2.41	2.84
3	Protonibea diacanthus	Kala poa	0.20	0.25	0.49	0.31	0.53	0.83
4	Otolithes cuvieri	Sada poa	3.81	4.76	4.86	5.57	2.69	2.20
5	Johnius argentatus	Lal poa	0.24	0.43	0.56	0.62	0.38	0.40
6	Escualosa thoracata	Hischiri machh	0.72	0.67	0.58	0.80	0.68	0.70
7	Coilia dussumieri	Olua	2.53	2.20	2.20	2.21	1.31	0.72
8	Thryssa mystax	Faisha	0.92	1.31	1.00	1.67	0.76	1.34
9	Setipinna taty	Taila faisha	0.74	0.12	0.21	0.33	0.27	0.36
10	Apocryptes spp.	Green(Dorakata) chewa	4.93	6.67	1.34	1.41	1.54	0.27
11	Gobioides rubicandus	Chewa	8.69	3.60	3.29	1.50	1.93	1.95
12	Trypauchen vagina	Lal chewa	5.70	6.66	3.14	6.02	1.81	2.23
13	Bregmaceros spp.	Puiya	0.77	0.42	0.63	0.53	0.73	2.11
14	Lepturacanthus savala	Churi/Ribon Fish	1.58	1.79	1.68	2.30	1.58	2.24
15	Muraenesox talabonoides	Kamila/Eel (baim)	0.07	0.12	0.25	0.33	0.19	0.11
16	Platycephalus indicus	Mur/Sara baila	0.06	0.14	0.36	0.42	0.37	0.69
17	Polynemus paradiseus	Tapsi	1.34	1.88	2.32	2.34	1.27	0.77
18	Leiognathus brevirostris	Tak chanda	0.03	0.07	0.16	0.09	0.72	0.54





Indian Ocean Tuna Commission Commission des Thons de l'Ocean Indien

19	Cynoglossus lingua/bilineatus	Kukurjib/Bansh pata	0.76	1.00	1.21	1.89	1.77	1.26
20	Loligo spp.	Nuilla	0.03	-	0.02	0.01	0.02	0.02
21	Sepia spp.	Nua Chaai	-	-	0.02	-	-	0.08
22	Crab	Kakra	3.78	2.45	2.88	3.42	2.53	4.26
23	Acetes spp.	Gura Icha	27.02	27.98	25.20	14.06	19.44	21.95
24	Nematopalaemon tenuipes	Kuikka Chingri	0.75	0.56	3.10	1.09	3.63	2.32
25	Penaeus semisulcatus	Bagatara Chingri	1.53	1.70	1.93	3.25	2.04	2.42
26	Parapenaeopsis sculptilis	Ruda Chingri	1.69	1.96	2.42	5.42	3.63	4.25
27	Metapenaeus brevicornis	Loilla Chingri	2.13	2.75	3.14	4.24	3.16	1.28
28	Squillla mantes	Chingri Poka	0.23	0.14	0.55	0.74	0.36	0.28
29	Sillago domina	Tular Dandi/Hundra	0.31	0.23	0.27	0.84	0.64	1.00
30	Lutjanus spp/Liza sp.	Ranga Chowkka	0.19	-	0.03	1.33	0.07	0.06
31	Tenualosa ilisha	Ilish	0.10	0.37	0.25	0.22	0.21	0.27
32	Glob fish	Potka	0.01	0.29	0.13	0.06	0.11	0.04
33	Others	Others	4.73	4.76	5.41	5.83	3.84	3.19





Table: 2(f) Production of artisanal long line (hook) fishery

Type of		8	Producti	on (MT)			Remarks
fishing	2011-	2012-	2013-	2014-	2015-	2016-	
	12	13	14	15	16	17	
(Long Line							
Fishing)							
a)	13946	11463	14629	14880	17000	15350	In long lines fishing,
Mechanized							mainly exploited Jew
							fish or Croakers,
							Catfish (Arius spp),
							some sharks and other
b) Non	633	1015	965	720			fishes in Artisanal
Mechanized	055	1015	705	720	700	500	fishing.
					,00		
c) Other Long	388	560	460	385			
Line					300	200	
	14967	13038	16054	15985	18000	16050	
TOTAL							





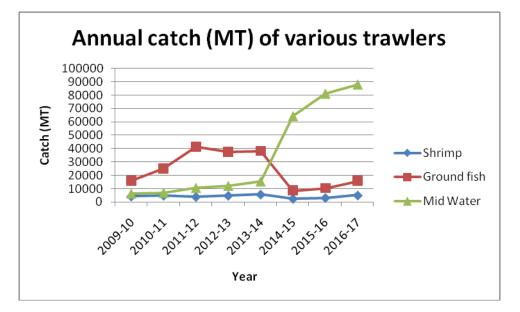


Figure 1a: Historical annual catch by industrial trawler fleet (gear-wise), for the IOTC area of competence from 2009-10 to 2016-17.

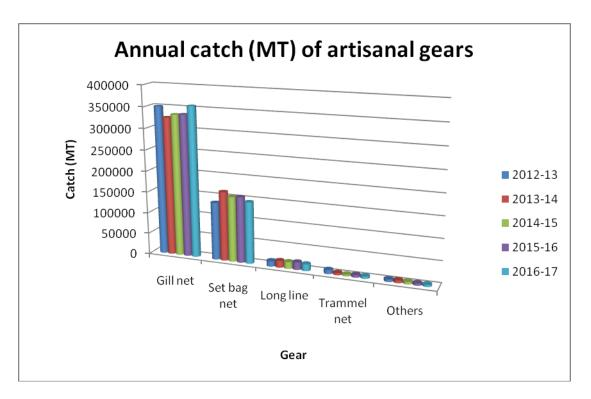


Figure 1b: Historical annual catch by artisanal fleet (gear-wise), for the IOTC area of competence from 2012-13 to 2016-17.





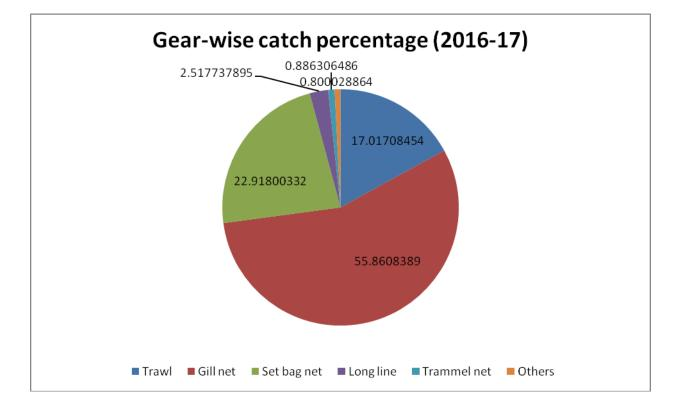


Figure 1c: National marine catch by Gear in the year 2016-17





Indian Ocean Tuna Commission Commission des Thons de l'Ocean Indien

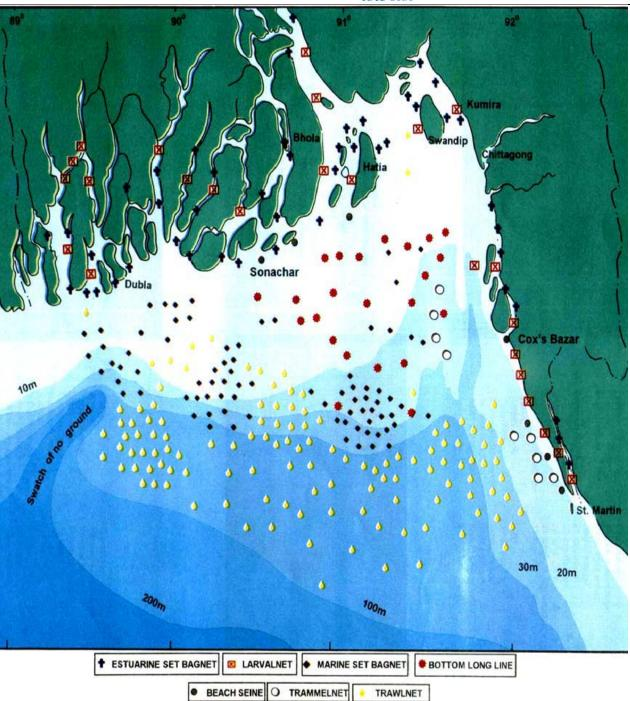


Figure 2a: Map of the distribution of fishing effort, by gear type for the national fleet in the IOTC area of competence.





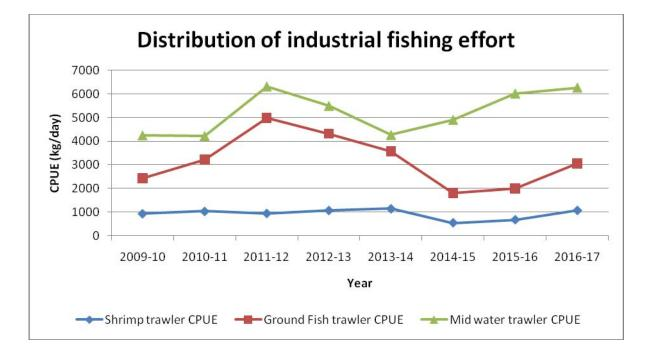


Figure 2b. Map of the distribution of industrial fishing effort, by gear type for the national fleet in the IOTC area of competence.





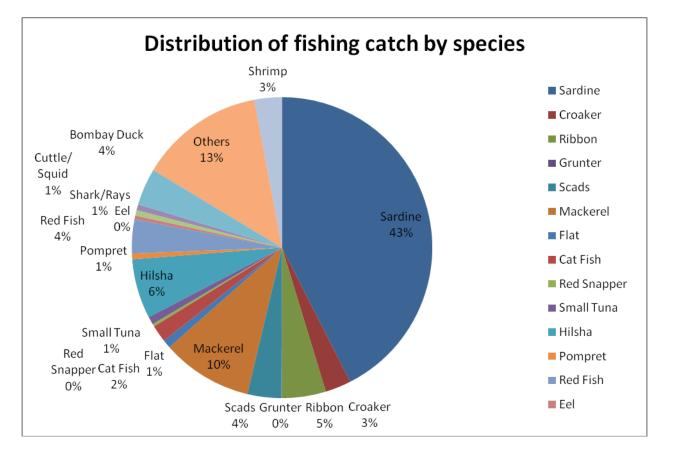


Figure 3a. Map of distribution of fishing catch, by species for the national fleet, in the IOTC area of competence of 2016-17.





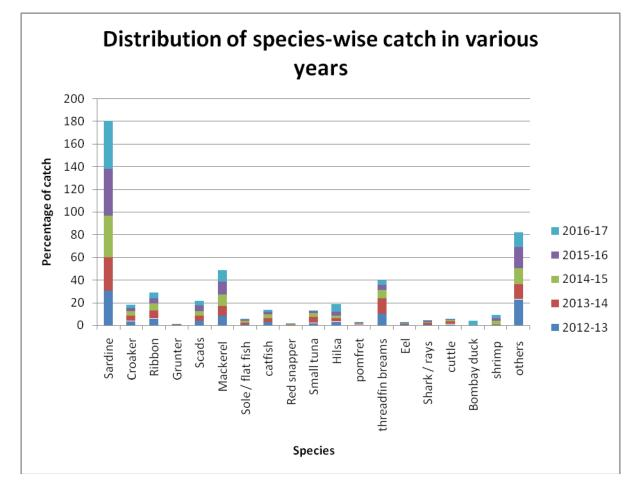


Figure 3b. Map of distribution of fishing catch, by species for the national fleet, in the IOTC area of competence of last four years.





4. RECREATIONAL FISHERY

There is no recreational fishery in Bangladesh marine waters.

5. ECOSYSTEM AND BY-CATCH ISSUES

The coastal zone of Bangladesh is categorized as tropical maritime climate. Four distinct seasonal weather patterns including dry-winter, pre-monsoon, rainy season and the post-monsoon periods prevail. Precipitation continues from late May up to mid October. The protection of the environment is to key to mitigation of climate change relating planning. The marine environment is a huge carbon store. It will continue to be a carbon store provided that the integrity of the ocean environment is maintained in a way that enables bio diversity and all the endemic flora and fauna to survive. In this way it can absorb shocks and changes to its ecosystem. Pollution controls, maintaining the unique composition of flora and fauna at all levels and depth are imperative to maintain these conditions. Responsible ecosystem based fisheries management is the key climate change adaptation and mitigation measure in the Bangladesh fisheries sector. Fin fish species are non-target species in the by-catch catch composition of the shrimp trawl, which now accounts for approximately 35% to 40% of total catch (Hoq et al. 2013). Historically, high levels of discarded fin fish were reported and rose to approximately 70% of total catch (Khan & Latif 1997; Lamboeuf 1987). Subsequent regulation has been framed banning discarded by-catch at sea, prescribing the mesh size for trawlers, gillnets and set bag nets. There is no by catch in true sense as almost all fish caught are brought ashore as for alternate uses of fishes, even though they are not consumed directly. Discarding of trash fish/by-catch at sea is forbidden by Rule 7 of the Marine Fisheries Rules, 1983 (The Bangladesh Gazette, 1983). The main reason is that dried low-priced trash fish became a high valued market for as a protein source for the established poultry and aquaculture industry.

5.1 Sharks

No sharks under the IOTC list are present in the Bay of Bengal. NPOA for shark is being developed which may incorporate the IOTC requirements to introduce of key national strategies related to sharks, including the status of the NPOA-sharks. However, very little amount of shark and rays in industrial catch (0.59% in 2016-17), is reported. The artisanal landing of shark and rays are listed as follows-

Sl.No	Scientific Name	2011-12	2012-13	2013-14	2014-15	2015-16	2016-17
•		(MT)	(MT)	(MT)	(MT)	(MT)	(MT)
1	2	3	4	5	6	7	8
	Total landing MT)	3865.00	4471.00	5648.00	5017.00	4000.00	3850.0
1.	Scoliodon laticaudus	853.78	1004.19	2053.05	1134.34	959.20	2790.09
2.	Rhizoprionodon acutus	56.04	99.26	110.70	166.06	86.0	28.49
3.	R. oligolinx	0.19	162.74	1.69	-	-	-
4.	Sphyrna lewini	273.64	458.28	433.20	595.02	363.60	224.07
5.	Sphyrna mokarran	-	-	3.95	-	-	-
6.	Chiloscyllium indicum	48.70	23.70	29.93	25.09	79.60	20.02
7.	Galeocerdo cuvier	51.79	96.13	128.21	51.68	59.60	28.11





 17. 18. 19. 20. 	Gymnaura japonica Rhinoptera javanica Aetomylaeus nichofii Mobula japonica	100.88 3.092 34.01 17.39	153.80 25.04 59.91 89.87	262.07 46.31 37.28 167.18	197.17 - 47.16 150.51	272.80 1.20 139.60 120.80	52.36 2.31 10.78 67.76
18.	Rhinoptera javanica	3.092	25.04	46.31	-	1.20	2.31
1	~	100.00	4 = 2 0 0				
16.	H. uarnacoides	336.255	1482.13	1033.58	1048.55	1145.60	312.24
	H. gerrardi						
14.		7.73	21.01	16.38	56.19	11.60	0.77
14.	H. undulata	8.89	92.10	198.81	430.46	179.60	46.59
13.	Himantura uarnak	1377.41 1660.79	105.96	139.51	10.54	17.20	63.53
	Subtotal wt. of Shark 's species		2018.66	2550.07	2511.01	1907.60	3239.39
12.	Stegostoma fasciatum						5.39
11.	C. sorrah	0.12	33.98	35.58	314.57	117.20	-
10.	C. falciformis	34.01	12.07	98.28	61.20	101.20	0.77
8. 9.	Carcharhinus melanopterus C. leucas	47.54	67.96 60.36	105.05 158.71	47.66	81.20 82.70	19.64 122.05

Table 4: Total number of sharks, by species, released/discarded by the national fleet in the IOTC area of competence (for the most recent five years at a minimum, e.g. 2012–2016). Where available, include life status upon released/discard.

Not available

5.2 Seabirds

Not available

5.3 Marine Turtles

Turtle Extruder Device (TED) is used in shrimp trawlers. Demarsal Fish trawlers are being modified to Midwater trawlers gradually. It is necessary to introduce provision of reporting the catch of turtle in fish trawl and gillnet fisheries and take measures to reduce catch and survival of turtle.





5.4 Other ecologically related species (e.g. marine mammals, whale sharks)

Other ecologically related species (e.g. marine mammals, whale sharks) shall not be hunted, killed or captured according to the Bangladesh wildlife preservation order-1973. Moreover NPOA is being developed which may incorporate the other ecologically related species (e.g. marine mammals, whale sharks) including the status of the NPOA.

Table 5. Observed annual catches of species of special interest by species (seabirds, marine turtles and marine mammals) by gear for the national fleet, in the IOTC area of competence (for the most recent five years at a minimum, e.g. 2012–2016 or to the extent available).

Not available

6. NATIONAL DATA COLLECTION AND PROCESSING SYSTEMS

6.1. Log sheet data collection and verification (including date commenced and status of implementation)

IOTC species have been included to the fishing log sheet and it is mandatory to submit to the Marine Fisheries Office for each trawler to take sailing permission for next trip.

6.2. Vessel Monitoring System (including date commenced and status of implementation)

Bangladesh Government has now been initiated Vessel Monitoring System (VMS) to trace dynamics of trawler. There are already 133 trawlers are under VMS out of 201 and hopefully, every vessel will come under VMS system within short time.

6.3. Observer programme (including date commenced and status; number of observer, include percentage coverage by gear type)

No conventional observer system is practicing on board to monitor sea fishing. The national fishing fleet is fully dependent on Bangladesh Navy and Coast guard.

Table 6: Long line, hooks and purse seine are not operating in the trawler fleet.

Figure 4 . Map showing the spatial distribution of observer coverage.

Not applicable

6.4. Port sampling programme [including date commenced and status of implementation]

Table7. Number of individuals measured, by species and gear] [Mandatory]

6.4. Unloading/Transhipment [including date commenced and status of implementation





- No transhipment or unloading from industrial vessels at sea in Bangladesh marine waters.

7. NATIONAL RESEARCH PROGRAMS [Desirable]

[A description of research activities covering target and non-target species e.g. biological studies supporting stock assessments; composition of the catch according to length, weight and sex; research on environmental factors, abundance/biomass surveys, oceanographic and ecological studies, etc.]

Table 8. Summary table of national research programs, including dates. [The following program is currently underway]

Project title	Period	Countries involved	Budget total	Funding source	Objectives	Short description
Marine Fisheries Capacity Building project (MFCBP)	2007- 2019			IDB and Govt. of Malaysia	Capacity Building of Marine Fisheries sector	Land based catch & biological data of artisanal fisheries data are being collected; Stock assessments, abundance/biomass surveys and various biological and oceanographic data are being collected using research and survey vessel RV Meen Sandhani .

8. IMPLEMENTATION OF SCIENTIFIC COMMITTEE RECOMMENDATIONS AND RESOLUTIONS OF THE IOTC RELEVANT TO THE SC.

Table 9. Scientific requirements contained in Resolutions of the Commission, adopted between 2005 and 2015.

Res No.	Resolution	Scientific requirement	CPC progress
15/ 01	On the recording of catch and effort by fishing vessels in the	Paragraphs 1–10	Have records of the industrial fishery as group, no species wise tuna catch in





Indian Ocean Tuna Commission Commission des Thons de l'Ocean Indien

Resolution area of competence atory statistical reporting mements for IOTC acting Parties and erating Non-Contracting s (CPCs) inservation measures for d marlin, black marlin and marlin e conservation of cetaceans e conservation of whale s (<i>Rhincodon typus</i>)	Scientific requirement Paragraphs 1–7 Paragraph 4 Paragraphs 7– 9	CPC progress recorded. Have statistical report of industrial and artisanal fishing. No deep sea long lining vessels
atory statistical reporting rements for IOTC acting Parties and erating Non-Contracting s (CPCs) mservation measures for d marlin, black marlin and narlin e conservation of cetaceans e conservation of whale	Paragraph 4	Have statistical report of industrial and artisanal fishing.
ements for IOTC acting Parties and erating Non-Contracting s (CPCs) onservation measures for d marlin, black marlin and narlin e conservation of cetaceans e conservation of whale	Paragraph 4	artisanal fishing.
d marlin, black marlin and narlin e conservation of cetaceans e conservation of whale		No deep sea long lining vessels
e conservation of whale	Paragraphs 7–9	
		No purse seine, so not applicable
	Paragraphs 7–9	No purse seine or FAD, so not applicable
scientific and management work on the conservation rk species caught in ation with IOTC managed ies	Paragraph 5–6	NPOA for shark is being developed which may incorporate the IOTC requirements
e conservation of thresher s (family alopiidae) caught ociation with fisheries in OTC area of competence	Paragraphs 4–8	No thresher sharks caught in Bangladesh marine waters
ducing the incidental ch of seabirds in long line ies.	Paragraphs 3–7	No tuna long liners
e conservation of marine	Paragraphs 3, 4, 6–10	TED is used in shrimp trawler. Demersal Fish trawlers are modifying to Mid-water trawlers gradually. It has planned introduce provision of reporting the catch of turtle in fish trawl and gillnet fisheries and take measures to reduce catch and survival of turtle
regional observer scheme	Paragraph 9	No regional observer scheme
erning the conservation of s caught in association with	Paragraphs 1–12	NPOA for shark is being developed which may incorporate the IOTC requirements
21	rning the conservation of caught in association with es managed by IOTC	rning the conservation of caught in association with Paragraphs 1–12





9. LITERATURE CITED:

Barua, S., E. Karim, and N.M. Humayun. 2014. Present status and species composition of commercially important finfish in landed trawl catch from Bangladesh marine waters. International Journal of Pure and Applied Zoology 2(2): 150-159.

Department of Fisheries (DoF). 2015. Compendium: National Fish Week 2015. 144pp.

- Hoq, M.E., A.K.Y. Haroon and S.C. Chakraborty. 2013. Marine Fisheries of Bangladesh: Prospect & potentialities. SBOBLME Pub./Rep.8.support to Sustainable Management of the BOBLME Project, Bangladesh fisheries Research Institute, Bangladesh. 92pp.
- Khan, M.G., 2008. The status of coastal and marine fishing fleet in Bangladesh and preparedness for a monitoring, control and surveillance regime // In: National workshop on monitoring, control and surveillance in marine fisheries Bangladesh in Cox'sbazar, Bangladesh organized by GoB/DANIDA/ BOBP-IGO on 7-8 June 2008, pp: 77-89.
- Lamboeuf, K. 1987. Bangladesh, Demersal resources of the continental shelf. FAO/BGD Marine Fisheries Research, Management & Dev. Project, FI: DP/BGD/80/015: 26p.
- Rahman, A.K.A. 1992 Coastal Fishery Management in Bangladesh Paper presented at the expert consultation on the development of community based Coastal Fishery system for the Asia and Pacific, Kobe, Japan, June 9–12, 1992.
- Uddin, M.S., E.Karim, S.J.Hasan, S.Barua and N.M. Humayun. 2012. Catch composition of marine shrimp species in Bangladesh. Bangladesh Research Publication Journal 7:91-98. Retrieve from http://www. bdresearchpublications.com/admin/Journal/ Upload/09319.pdf.